### INSTRUCTION SHEET

## **DRIVER/OPERATOR-PUMPER PERFORMANCE SKILLS**

### **Format**

Similar Driver/Operator-Pumper skills are combined into one skill sheet when possible. These skill sheets should be used in a progressive type grading format. The skill sheet is divided into individual skill objectives. The Examiner should evaluate the Driver/Operator-Pumper candidates as they complete each skill of the evaluation. The skills that could not be combined are provided as independent skill sheets.

For skill sheets that do not contain time constraints, the Course Instructor should specify time constraints as necessary.

## **Scoring Method**

For some performance skills, the scoring method is Satisfactory (S) or Unsatisfactory (U) for each step of the skill objective, and a Pass or Fail for each individual skill section. In order to successfully pass an individual skill section, the Driver/Operator-Pumper candidate must receive satisfactory scores in all the steps of the skill objective. In order to receive an overall Pass on the skill sheet, the Driver/Operator-Pumper candidate must receive a passing score for all individual skill sections.

If a step of a skill objective is scored "Unsatisfactory", only that skill objective must be retested. For example, if a candidate fails step b of Skill 11, he or she must be retested on Skill 11, in its entirety. Any Unsatisfactory or individual skill failure shall require the examiner to explain the reason for the failure in written form in the comments section of the skill sheet.

Other performance skills use a combination of items that are either "Pass or Fail" or are assigned a point value. For these skills, the points required to pass the skill are equal to 70%, and all "Pass or Fail" items must be successfully passed. On the performance skill sheet, circle the appropriate point value or the "P" for pass and the "F" for fail.

## **Preparation and Equipment**

Activity sheets are provided for some performance skills. Course Instructors are encouraged to use these activity sheets to meet the minimum requirements, or they may modify the activity sheets to meet or exceed the standard to fit their department or agency needs.

Many of the skill sheets require the use of department policies. It is suggested that Course Instructors use the policies and procedures of his or her department. If teaching this course at a non-departmental institution, acquire a fire department's policies and procedures, or modification thereof, to complete these skills. For optimal learning, scenario-based training and role-playing is recommended; however, based on departmental needs certain activities may be simulated by other means.

Performance Standards

### **Skill Number 1**

PREVENTIVE MAINTENANCE - Routine tests, Inspections, and Servicing Functions

## PERFORMANCE STANDARD

Section 700-4.2.1, 4.2.2

NFPA 1002- 4.2.1, 4.2.2

**Driver/Operator** 

## **OBJECTIVE:**

NFPA 1002-4.2.1 Perform routine tests, inspections, and servicing functions on the systems and components specified in the following list, given a fire department vehicle, its manufacturer's specifications, and policies and procedures of the jurisdiction, so that the operational status of the vehicle is verified:

- (1) Battery/Batteries
- (2) Braking system
- (3) Coolant system
- (4) Electrical system
- (5) Fuel
- (6) Hydraulic fluids
- (7) Oil
- (8) Tires
- (9) Steering system
- (10) Belts
- (11) Tools, appliances, and equipment

NFPA 1002-4.2.2 Document the routine tests, inspections, and servicing functions, given maintenance and inspection forms, so that all items are checked for operation and deficiencies are reported.

## **INSTRUCTIONS** – procedures for achieving the objective

The Driver/Operator-Pumper candidate, given a fire department vehicle, maintenance, and inspection forms shall perform and document the routine tests, inspections, and servicing functions, so that all items are checked for operation and deficiencies are reported.

## **EXAMINER NOTE**

The Driver/Operator-Pumper candidate will not be allowed to review the performance steps at the time of testing.

## PREPARATION & EQUIPMENT

Appropriate safety equipment (gloves, eye and ear protection, etc.) Fire department vehicle

Tools and equipment

Policies and procedures

Reprinted with permission from NFPA 1002, Fire Apparatus Driver/Operator Professional Qualifications, Copyright ©2008, National Fire Protection Association, Quincy, MA 02169. This reprinted material is not the complete and official position of the National Fire Protection Association on the referenced subject which is represented only by the standard in its entirety.

PAGE 1

Performance Standards

Candidate: Notes:	· 				
Training Provider:					
Test Site:					
Obill Novel and					
Skill Number 1		<u>TE</u>		RET	
Part One		PASS	FAIL	PASS	FAIL
Perform routine tests, inspections, and servicing functions on the systems and components speci in the following list, given a fire department vehic and its manufacturer's specifications, so that the operational status of the vehicle is verified:  (1) Battery/Batteries (2) Braking system (3) Coolant system (4) Electrical system (5) Fuel (6) Hydraulic fluids (7) Oil (8) Tires (9) Steering system (10) Belts (11) Tools, appliances, and equipment (700-4	ified cle				
The candidate tested, inspected or serviced:	.2.1)	S	U	S	U
a) Battery/Batteries					_
Checked water level, if applicable					
Checked tightness of terminals with					
appropriate hand tool					
Inspected terminals for corrosion					
<ol> <li>Evaluated general condition (damage, tie- downs)</li> </ol>	-				
b) Braking system					
Air-Actuated Brakes					
i) Checked for leaks					
ii) Ensured manual or automatic purging excess condensation	of				

Reprinted with permission from NFPA 1002, Fire Apparatus Driver/Operator Professional Qualifications, Copyright ©2008, National Fire Protection Association, Quincy, MA 02169. This reprinted material is not the complete and official position of the National Fire Protection Association on the referenced subject which is represented only by the standard in its entirety.

iii) Confirmed braking system meets NFPA requirements for air pressure recovery

Performance Standards

2) Hydraulic Brakes	
<ul><li>i) Checked for leaks</li></ul>	
<li>ii) Ensured hydraulic fluid level is within</li>	
manufacturer's recommended	
specifications	
c) Coolant system	
Checked for leaks	
<ol><li>Checked condition of hoses and/or lines</li></ol>	
<ol><li>Ensured coolant level is within</li></ol>	
manufacturer's recommended specifications	
d) Electrical system	
<ol> <li>Ensured charging system is operational</li> </ol>	
<ol><li>Confirmed gauges are functioning</li></ol>	
<ol><li>Checked ignition system by starting engine</li></ol>	
(engine oil check must be performed prior to	
this step)	
4) Ensured all vehicle lights are operational	
5) Ensured all visual and audible emergency	
warning devices are operational	
<ol><li>Evaluated general condition of accessible</li></ol>	
wires and connections	
e) Fuel	
Reported fuel gauge level	
Checked for leaks	
f) Hydraulic fluids	
Checked for leaks	
<ol><li>Ensured hydraulic fluid level was within</li></ol>	
manufacturer's recommended specifications	
g) Oil	
Checked for leaks	
<ol><li>Ensured engine oil level is within</li></ol>	
manufacturer's recommended specifications	
<ol><li>Ensured engine oil pressure is within</li></ol>	
manufacturer's recommended specifications	
h) Tires	
<ol> <li>Checked condition of valve and stem</li> </ol>	
<ol><li>Evaluated condition of tire tread</li></ol>	
,	1
Checked depth of tire tread	
Checked depth of tire tread     Checked for damage	
<ul><li>3) Checked depth of tire tread</li><li>4) Checked for damage</li><li>5) Used an air gauge, to ensure that tire air</li></ul>	
Checked depth of tire tread     Checked for damage	

Performance Standards

Checked lug nuts for tightness, rust, and missing nuts				
i) Steering system				
Checked for leaks				
Ensured steering fluid level was within				
manufacturer's recommended specifications				
Checked for "excessive play" in steering				
wheel				
j) Belts				
Ensured proper adjustment				
2) Checked for excessive wear and/or cracking				
k) Tools, appliances, and equipment				
Ensured required tools, appliances, and				
equipment were present as required by the				
authority having jurisdiction				
Ensured required tools, appliances, and				
equipment are in good working order				
Utilized Safety Equipment				
m) Recognized system problems				
n) Corrected any deficiency noted according to policies and procedures				
Part Two	TE	ST	RET	EST
Document the routine tests, inspections, and				
servicing functions, given maintenance and				
inspection forms, so that all items are checked for				
operation and deficiencies are reported.				
(700-4.2.2)				
The candidate:	S	U	S	U
a) Correctly documented inspection				
b) Accurately reported the deficiency				
c) Completed all related departmental forms				

Examiner/Candidate Comments:			

Performance Standards

All steps of the skill objective a "Satisfactory" to pass the skill		and must be scored as
		Driver Skill Sheet
Certifying Examiner	Date	
		Pass □ Fail □
		Driver Skill Sheet Re-Test
Re-Test Certifying Examiner	Date	
		Pass □ Fail □

Performance Standards

Performance Standards-Activity Sheet 1

## **Apparatus Test, Inspection and Service Form**

Use safety equipment and hand tools to test, inspect or service the items on the checklist to recognize any system problems and correct any deficiency according to agency policies and procedures. Place a mark in the "Item Checked" column after each item is checked. Use the "Notes" column to note any deficiencies. Date and sign the form in the indicated area.

Item	Item Checked	Notes
Battery/Batteries		
Check water level, if applicable		
Check tightness of terminals with appropriate hand tool		
Inspect terminals for corrosion		
Evaluate general condition (damage, tie-downs)		
Braking system		
Air-Actuated Brakes		
Check for leaks		
Ensure manual or automatic purging of excess condensation		
Confirm braking system meets NFPA requirements for air pressure recovery		
Hydraulic Brakes		
Check for leaks		
Ensure hydraulic fluid level is within		
manufacturer's recommended specifications		
Coolant system		
Check for leaks		
Check condition of hoses and/or lines		
Ensure coolant level is within manufacturer's recommended specifications		
Electrical system		
Ensure charging system is operational		
Confirm gauges are functioning		
Check ignition system by starting engine (engine		
oil check must be performed prior to this step)  Ensure all vehicle lights are operational		
Ensure all visual and audible emergency warning devices are operational		
Evaluate general condition of accessible wires and connections		

Performance Standards

ltem	Item Checked	Notes
Fuel		
Report fuel gauge level		
Check for leaks		
Hydraulic fluids		
Check for leaks		
Ensure hydraulic fluid level was within	n	
manufacturer's recommended specifi		
Oil		
Check for leaks		
Ensure engine oil level is within manu	ufacturer's	
recommended specifications		
Ensure engine oil pressure is within	antions	
manufacturer's recommended specifi  Tires	Cations	
Check condition of valve and stem		
Evaluate condition of tire tread		
Check depth of tire tread		
Check for damage		
Use an air gauge, to ensure that tire a was within manufacturer's recommen		
specifications	lueu	
Check lug nuts for tightness, rust, and	d missing	
nuts		
Steering system		
Check for leaks		
Ensure steering fluid level was within		
manufacturer's recommended specifi		
Check for "excessive play" in steering	g wneei	
Belts		
Ensure proper adjustment		
Check for excessive wear and/or crac	cking	
Tools, appliances, and equipment		
Ensure required tools, appliances, an		
equipment were present as required lauthority having jurisdiction	by the	
Ensure required tools, appliances, an	nd .	
equipment are in good working order		
Signature	Printed Name	Date

Performance Standards

### **Skill Number 2**

GENERAL – Routine Tests, Inspections, and Servicing Functions

## PERFORMANCE STANDARD

Section 700-5.1.1, 4.2.2

NFPA 1002- 5.1.1, 4.2.2

**Driver/Operator** 

## **OBJECTIVE:**

Perform the routine tests, inspections, and servicing functions specified in the following list in addition to those in 700-4.2.1, given a fire department pumper, its manufacturer's specifications, and policies and procedures of the jurisdiction, so that the operational status of the pumper is verified:

- 1) Water tank and other extinguishing agent levels (if applicable)
- 2) Pumping systems
- 3) Foam systems

## INSTRUCTIONS - procedures for achieving the objective

The Driver/Operator-Pumper candidate, given a fire department vehicle, maintenance, and inspection forms shall perform and document the routine tests, inspections, and servicing functions, so that all items are checked for operation and deficiencies are reported on the following:

- 1) Water tank and other extinguishing agent levels (if applicable)
- 2) Pumping systems
- 3) Foam systems

### **EXAMINER NOTE**

The Driver/Operator-Pumper candidate will not be allowed to review the performance steps at the time of testing.

## PREPARATION & EQUIPMENT

Appropriate safety equipment (gloves, eye and ear protection, etc.) Fire department vehicle Tools and equipment Polices and procedures

Performance Standards

Candidate:	Notes:
Training Provider:	
Test Site:	

rest site.				
Claill Neurals on O				
Skill Number 2	<u>TE</u>		RET	
Part One	PASS	FAIL	PASS	FAIL
Perform routine tests, inspections, and servicing				
functions on the systems and components specified				
in the following list, given a fire department vehicle				
and its manufacturer's specifications, so that the				
operational status of the vehicle is verified:				
(1) Water tank and other extinguishing agent levels				
(if applicable)				
(2) Pumping systems				
(3) Foam systems				
(700-5.1.1)	S	U	S	U
The candidate:	3	0	3	U
a) Ensured water tank level was full				
b) Checked primer pump oil reservoir level, if				
applicable				
c) Checked foam tank level, if applicable				
d) Evaluated condition of the pump packing for				
excessive leaking				
e) Properly engaged pump				
f) Properly operated priming system				
g) Demonstrated proper throttle operation				
h) Exercised pump valves				
i) Exercised drain valves				
j) Operated change-over valve (for two-stage				
pumps)				
k) Operated pressure control device				
Visually inspected foam system, if equipped     Properly diseased name				
m) Properly disengaged pump				
n) Ensured tightness of screws and bolts on pump				
panel, using appropriate hand tools				
o) Utilized safety equipment				
p) Recognized system problems				
q) Corrected any deficiency noted according to				

Performance Standards

policies and procedures					
Part Two	<u>TE</u>	<u>ST</u>	RET	EST	
Document the routine tests, inspections, and					
servicing functions, given maintenance and					
inspection forms, so that all items are checked for					
operation and deficiencies are reported.					
(700-4.2.2	2)				
The candidate:	S	U	S	U	
a) Correctly documented inspection					
b) Accurately reported the deficiency					
c) Completed all related departmental forms					
Examiner/Candidate Comments:					
All steps of the skill objective are mandatory an "Satisfactory" to pass the skill.	d must b	e scor	ed as		
	Driver S	kill She	et Score	Э	
Certifying Examiner Date					
	Pass [	] Fa			
	Driver S	kill She	et Re-T	est	
Re-Test Certifying Examiner Date	Score				

Reprinted with permission from NFPA 1002, Fire Apparatus Driver/Operator Professional Qualifications, Copyright ©2008, National Fire Protection Association, Quincy, MA 02169. This reprinted material is not the complete and official position of the National Fire Protection Association on the referenced subject which is represented only by the standard in its entirety.

Pass □ Fail □

Performance Standards

## **Pump Test, Inspection and Service Form**

Use safety equipment and hand tools to test, inspect or service the items on the checklist to recognize any system problems and correct any deficiency according to agency policies and procedures. Place a mark in the "Item Checked" column after each item is checked. Use the "Notes" column to note any deficiencies. Date and sign the form in the indicated area.

Item		Item Checked	Notes	
Ensure water tank level is ful	I			
Check primer pump oil reser	voir level, if			
applicable				
Check foam tank level, if app	olicable			
Evaluate condition of the pur	np packing			
for excessive leaking				
Properly engage pump				
Properly operate priming sys				
Demonstrate proper throttle	operation			
Exercise pump valves				
Exercise drain valves				
Operate change-over valve (for two-				
stage pumps)				
Operate pressure control dev				
Visually inspect foam system	n, if equipped			
Properly disengage pump				
Ensure tightness of screws a	ind bolts on			
pump panel, using appropria	te hand			
tools				
Utilize safety equipment				
Signature	Printed Nam	е	Date	

Performance Standards

### **Skill Number 3**

Operating/Driving-Non-Emergency Driving on Public Roadway

## PERFORMANCE STANDARD

Section 700-4.3.1

NFPA 1002- 4.3.1 Driver/Operator

## **OBJECTIVE:**

Operate a fire department vehicle, given a vehicle and a predetermined route on a public way that incorporates the maneuvers and features, specified in the following list, that the driver/operator is expected to encounter during normal operations, so that the vehicle is operated in compliance with all applicable state and local laws, departmental rules and regulations, and the requirements of NFPA 1500, Section 4.2.

- 1) Four left turns and four right turns
- A straight section of urban business street or a two-lane rural road at least 1 mile (1.6 km) in length
- 3) One through-intersection and two intersections where a stop has to be made
- 4) One railroad crossing
- 5) One curve, either left or right
- A section of limited-access highway that includes a conventional ramp entrance and exit and a section of road long enough to allow two lane changes
- 7) A downgrade steep enough and long enough to require down-shifting and braking
- 8) An upgrade steep enough and long enough to require gear changing to maintain speed
- 9) One underpass or a low clearance or bridge

## **INSTRUCTIONS - procedures for achieving the objective**

Given a fire department pumper, the Driver/Operator-Pumper candidate shall complete a minimum of ten different driving elements while demonstrating safe and legal driving procedures on public thoroughfares. The evaluator will predetermine the route. The skill will end when you have completed the predetermined route. Do you understand these instructions?

### **EXAMINER NOTE**

The driver/operator – pumper candidate will not be allowed to review the performance steps at the time of testing.

The NFPA recognizes each of these driving elements may not exist in all areas. Where this occurs, those elements that do not exist in that area may be omitted. (NFPA 1002, A.4.3.1) The examiner shall document on this form a justification for any elements that are not tested.

Reprinted with permission from NFPA 1002, Fire Apparatus Driver/Operator Professional Qualifications, Copyright ©2008, National Fire Protection Association, Quincy, MA 02169. This reprinted material is not the complete and official position of the National Fire Protection Association on the referenced subject which is represented only by the standard in its entirety.

PAGE 1

Performance Standards

Because of any omissions, total possible score would be decreased. To determine passing score, take 70% of total possible points and this would be the minimum number required to pass the skill. All pass/fail elements would have the same effect.

**Example** – 70% of 29 possible points is 20.3. Therefore, to get a minimum passing score, the candidate will have to get 21 points. There is no rounding down. 20 points would be 68.97%. However, if an area did not have a railroad crossing, the total possible points would be 27. In this scenario, the minimum passing score would become 19.

## PREPARATION & EQUIPMENT

Fire department pumper Predetermined route on a public highway

Performance Standards

Candidate:	Notes:
Training Provider:	
Test Site:	

	<u>TE</u>	ST	RET	<u>EST</u>
Skill Number 3	PASS	FAIL	PASS	FAIL
Operate a fire department vehicle, given a vehicle and a predetermined route on a public way that incorporates the maneuvers and features, specified in the following list, that the driver/operator is expected to encounter during normal operations, so that the vehicle is operated in compliance with all applicable state and local laws, departmental rules and regulations, and the requirements of NFPA 1500, Section 4.2.				
<ol> <li>Four left turns and four right turns</li> <li>A straight section of urban business street or a two-lane rural road at least 1.6 km (1 mile) in length</li> <li>One through-intersection and two intersections where a stop has to be made</li> <li>One railroad crossing</li> <li>One curve, either left or right</li> <li>A section of limited-access highway that includes a conventional ramp entrance and exit and a section of road long enough to allow two lane changes</li> <li>A downgrade steep enough and long enough to require down-shifting and braking</li> <li>An upgrade steep enough and long enough to require gear changing to maintain speed</li> <li>One underpass or a low clearance or bridge</li> </ol>				
The candidate:	Points	Points	Points	Points
a) Made a 360-degree visual inspection around the apparatus	3	0	3	0
b) Used handrails to enter and exit the apparatus	1	0	1	0
c) Wore seat belt	Р	F	Р	F
d) Ensured no firefighters are in a standing position anywhere on the apparatus	Р	F	Р	F

Performance Standards

e) Checked mirror positions before moving	2	0	2	0
f) Completed four left turns	_			
Activated turn signal well in advance of turn	1	0	1	0
2) Turned from proper lane	1	0	1	0
3) Turned into proper lane	1	0	1	0
4) Yielded right of way, if applicable	1	0	1	0
<ul><li>g) Completed four right turns</li><li>1) Activated turn signal well in advance of turn</li></ul>	1	0	1	0
2) Turned from proper lane	1	0	1	0
3) Turned into proper lane	1	0	1	0
4) Yielded right of way, if applicable	1	0	1	0
h) Drove a straight section of urban business street or a 2-lane rural road at least 1 mile (1.6km) in length	2	0	2	0
<ul> <li>i) Drove one through intersection and two intersections where at least one stop had to be made</li> </ul>	2	0	2	0
<ul> <li>j) Navigated one railroad crossing</li> <li>1) slowed to check both directions before crossing</li> <li>2) stopped if necessary</li> </ul>	2	0	2	0
k) Navigated a left curve	1	0	1	0
Navigated a right curve	1	0	1	0
m) Drove a section of limited-access highway that included a conventional ramp entrance and exit and long enough to allow for two lane changes	2	0	2	0
n) Drove a downgrade – steep enough to require downshifting and braking	2	0	2	0
Drove an upgrade – steep enough to require gear changing to maintain speed	2	0	2	0
p) Drove one underpass, low clearance or bridge i) Verbalized clearance height of apparatus ii) Verbalized height of underpass, low clearance or bridge	2	0	2	0
q) Correctly used passenger restraint devices	Р	F	Р	F
r) Maintained safe following distances	Р	F	Р	F
s) Maintained control of the vehicle while accelerating	Р	F	Р	F
t) Maintained control of the vehicle while decelerating	Р	F	Р	F
u) Maintained control of the vehicle while turning	Р	F	Р	F
v) Safely operated vehicle under adverse environmental or driving surface conditions	Р	F	Р	F
w) Correctly used automotive gauges	Р	F	Р	F
x) Correctly used automotive controls	Р	F	Р	F
y) Followed all local and state laws	Р	F	Р	F

Performance Standards

z) Used hand-over-hand or shuffle steering for all elements	Р	F	Р	F
aa)Displayed use of appropriate speed for all driving elements	Р	F	Р	F
Total Points*				

\*A minimum of 21 points and all P/F items passed to achieve a passing score for this skill.

Examiner/Candidate Comment	s:	
·		Overall Skill Sheet Score
Certifying Examiner	Date	Pass □ Fail □
Re-Test Certifying Examiner	Date	Overall Skill Sheet Re-Test Score
		Pass □ Fail □

Performance Standards

### **Skill Number 4**

Operating/Driving-Backing from a Roadway into Restricted Spaces

## PERFORMANCE STANDARD

**Sections 700-4.3.2** 

NFPA 1002- 4.3.2

**Driver/Operator** 

## **OBJECTIVE**

Back a vehicle from a roadway into restricted spaces on both the right and left sides of the vehicle, given a fire department vehicle, a spotter, and restricted spaces 12 ft. (3.7 m.) in width, requiring 90-degree right-hand and left-hand turns from the roadway, so that the vehicle is parked within the restricted areas without having to stop and pull forward and without striking obstructions.

## INSTRUCTIONS - procedures for achieving the objective

Given a pumping apparatus and a spotter, the Driver/Operator-Pumper candidate shall back a vehicle from a roadway into restricted spaces on both the right and left sides of the vehicle, into a restricted space 12 ft. (3.7 m.) in width, requiring 90-degree right-hand and left-hand turns from the roadway, so that the vehicle is parked within the restricted areas without having to stop and pull forward and without striking obstructions.

### **EXAMINER NOTE**

Skills 5 through 8 may be conducted individually or in one continuous exercise. Each Skill is to be graded independently, regardless of which way it is performed.

Simulate an alley dock by arranging cones 40 ft. (12.2 m.) from a boundary line. The cones should be 12 ft. (3.7 m.) apart, and the length should be approximately 20 ft. (6.1 m.). The driver should pass the cones with the dock on the left and then back the apparatus, using a 90-degree left turn, into the alley dock. The exercise should then be repeated with the dock on the right side, using a 90-degree right turn.

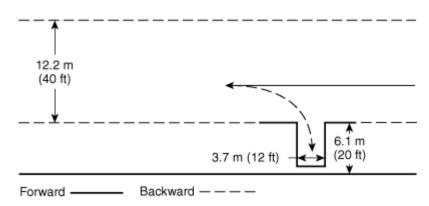
### PREPARATION & EQUIPMENT

Fire department pumping apparatus Spotter
Cones
Roadway with obstructions

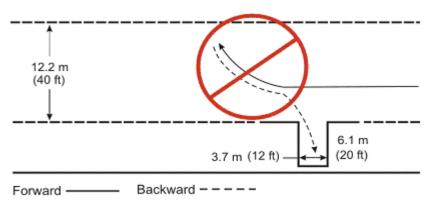
Performance Standards

Candidate:	Notes:
Dept:	
Training Provider:	
Examiner:	

## 90-degree turn required:



## This type of turn not allowed:



Performance Standards

	TEST RETE		EST	
Skill Number 4	PASS	FAIL	PASS	FAIL
Back a pumping apparatus from a roadway into				
restricted spaces on both the right and left sides of the				
vehicle, given a pumping apparatus, a spotter, and				
restricted spaces 12 ft. (3.7 m.) in width, requiring 90-				
degree right-hand and left-hand turns from the				
roadway, so that the vehicle is parked within the				
restricted areas without having to stop and pull				
forward and without striking obstructions.				
(700-4.3.2)				
The candidate performed the following safety	Points	Points	Points	Points
procedures:	1 Onits	1 Onits	1 Onits	1 Onits
a) Made a 360-degree visual inspection around the	3	0	3	0
apparatus	3	U	3	U
b) Used handrails to enter and exit the apparatus	1	0	1	0
c) Wore seat belt	Р	F	Р	F
d) Ensured no firefighters were in a standing position	Р	F	Р	F
anywhere on the apparatus				
e) Checked mirror positions before moving	2	0	2	0
The candidate:				
f) Backed the vehicle from a roadway into the	5	0	5	0
restricted space using a 90-degree left-hand turn	3	U	3	
g) Backed the vehicle from a roadway into the	5	0	5	0
restricted space using a 90-degree right-hand turn	J	U	3	U
h) Correctly used mirrors	2	0	2	0
i) Correctly judged vehicle clearance	3	0	3	0
j) Parked within the restricted area without having to				
stop and pull forward				
(Deduct 3 points per occurrence)				
k) Parked within the restricted area without striking	Р	F	Р	F
an obstruction				
Completed skill without striking a wall cone	Р	F	Р	F
m) Completed skill without dry steering				
(Deduct 1 per occurrence)				
n) Performed entire operation safely	Р	F	Р	F
Total Points*				

## \*A minimum of 15 points and all P/F items passed to achieve a passing score for this skill.

Performance Standards

Examiner/Candidate Comments	:	
		Overall Chill Cheet Coore
Certifying Examiner	Date	Overall Skill Sheet Score
Cortifying Examinor	Date	Pass □ Fail □
		Overall Skill Sheet Re-Test
Re-Test Certifying Examiner	Date	Score
		Pass □ Fail □

Performance Standards

### **Skill Number 5**

**Operating/Driving-**Maneuvering Around Roadway Obstructions

## PERFORMANCE STANDARD

**Sections 700-4.3.3** 

NFPA 1002- 4.3.3

Driver/Operator

## **OBJECTIVE**

Maneuver a vehicle around obstructions on a roadway while moving forward and in reverse, given a fire department vehicle, a spotter for backing, and a roadway with obstructions, so that the vehicle is maneuvered through the obstructions without stopping to change the direction of travel and without striking the obstructions.

## **INSTRUCTIONS - procedures for achieving the objective**

Given a pumping apparatus and a spotter for backing, the Driver/Operator-Pumper candidate shall maneuver a vehicle around obstructions on a roadway while moving forward and in reverse, so that the vehicle is maneuvered through the obstructions without stopping to change the direction of travel and without striking the obstructions.

### **EXAMINER NOTE**

Skills 5 through 8 may be conducted individually or in one continuous exercise. Each Skill is to be graded independently, regardless of which way it is performed.

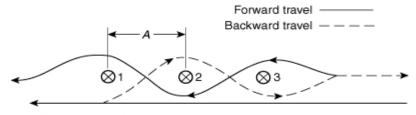
This exercise measures a driver's ability to steer the apparatus in close limits without stopping. The exercise should be conducted with the apparatus moving first backward, then forward. The course or path of travel for this exercise can be established by placing a minimum of three markers, each spaced between 30 ft. (9 m.) and 38 ft. (12 m.) apart, in a line. The spacing of the markers should be based on the wheel base of the vehicle used. Adequate space must be provided on each side of the markers for the apparatus to move freely. The driver should drive the apparatus along the left side of the markers in a straight line and stop just beyond the last marker. The driver should then begin the exercise by backing the apparatus between the markers by passing to the left of marker No. 1, to the right of marker No. 2, and to the left of marker No. 3. At this point, the driver should stop the vehicle and then drive it forward between the markers by passing to the right of marker No. 3, to the left of marker No. 2, and to the right of marker No. 1.

## PREPARATION & EQUIPMENT

Fire department pumping apparatus Spotter Cones Roadway with obstructions

Performance Standards

Candidate:	Notes:
Training Provider:	
Test Site:	



A: 9 m to 12 m (30 ft to 38 ft) based on vehicle wheel base

	<u>TE</u>	<u>ST</u>	RET	EST
Skill Number 5	PASS	FAIL	PASS	FAIL
Maneuver a vehicle around obstructions on a roadway				
while moving forward and in reverse, given a pumping				
apparatus, a spotter for backing, and a roadway with obstructions, so that the vehicle is maneuvered				
through the obstructions without stopping to change				
the direction of travel and without striking the				
obstructions.				
(700-4.3.3)				
The candidate performed the following safety	Points	Points	Points	Points
procedures:	Politis	Politis	Politis	Politis
a) Made a 360-degree visual inspection around the	3	0	3	0
apparatus				_
b) Used handrails to enter and exit the apparatus	1	0	1	0
c) Wore seat belt	Р	F	Р	F
<ul> <li>d) Ensured no firefighters were in a standing position anywhere on the apparatus</li> </ul>	Р	F	Р	F
e) Checked mirror positions before moving	2	0	2	0
The candidate:				
a) Maneuvered the vehicle around obstructions on	5	0	5	0
the roadway while moving forward	0	<u> </u>		
<ul> <li>b) Maneuvered the vehicle around obstructions on the roadway while moving backwards</li> </ul>	5	0	5	0
c) Did not stop to change the direction of travel				
(Deduct 3 points per occurrence)				

Performance Standards

d) Did not strike an obstruction	Р	F	Р	F
e) Correctly used mirrors	2	0	2	0
f) Accurately judged vehicle clearance	2	0	2	0
g) Completed skill without dry steering				
(Deduct 1 point per occurrence)				
h) Performed entire operation safely	Р	F	Р	F
Total Points*				

\*A minimum of 14 points and all P/F items passed to achieve a passing score for this skill.

Examiner/Candidate Comments:			
Contituing Everyings	Data	Overall Skill Sheet Score	
Certifying Examiner	Date	Pass □ Fail □	
Re-Test Certifying Examiner	 Date	Overall Skill Sheet Re-Test Score	
, 3		Pass □ Fail □	

Performance Standards

### **Skill Number 6**

Operating/Driving-Turning Vehicle 180 Degrees within a Confined Space

## PERFORMANCE STANDARD

**Sections 700-4.3.4** 

NFPA 1002, 4.3.4

**Driver/Operator** 

## **OBJECTIVE**

Turn a fire department vehicle 180 degrees within a confined space, given a fire department vehicle, a spotter for backing up, and an area in which the vehicle cannot perform a U-turn without stopping and backing up, so that the vehicle is turned 180 degrees without striking obstructions within the given space.

## **INSTRUCTIONS - procedures for achieving the objective**

Given a pumping apparatus, a spotter for backing up, the Driver/Operator-Pumper candidate shall turn a pumping apparatus 180 degrees within a confined space, so that the vehicle is turned 180 degrees without striking obstructions within the given space.

### **EXAMINER NOTE**

Skills 5 through 8 may be conducted in one continuous exercise or individually. Each Skill is to be graded independently, regardless of which way it is performed.

This exercise measures the driver's ability to turn the vehicle around in a confined space without striking obstacles. The turn is accomplished within an area 50 ft. x 100 ft. (15.24 m. x 30.5 m.). The driver moves into the area from a 12 ft. (3.7 m.) opening in the center of one of the 50 ft. (15.24 m.) legs, turns the vehicle 180 degrees, and returns through the opening. There is no limitation on the number of times the driver has to maneuver the vehicle to accomplish this exercise, but no portion of the vehicle should extend over the boundary lines of the space.

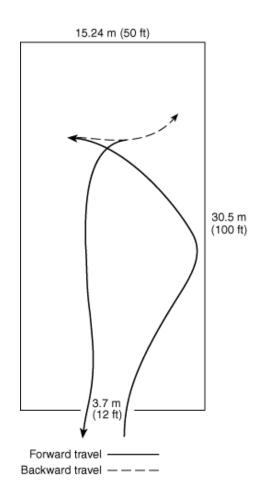
Note: For large vehicles, such as ARFF apparatus, this course might need to be modified.

### PREPARATION & EQUIPMENT

Fire department pumping apparatus Spotter Cones Roadway with obstructions

Performance Standards

Candidate:	Notes:
Training Provider:	
Test Site:	
Examiner:	



Performance Standards

	<u>TE</u>	ST	RET	EST
Skill Number 6	PASS	FAIL	PASS	FAIL
Turn a pumping apparatus 180 degrees within a				
confined space, given a pumping apparatus, a spotter				
for backing up, and an area in which the vehicle				
cannot perform a U-turn without stopping and backing				
up, so that the vehicle is turned 180 degrees without				
striking obstructions within the given space.				
(700-4.3.4)				
The candidate performed the following safety procedures:	Points	Points	Points	Points
a) Made a 360-degree visual inspection around the	3	0	3	0
apparatus				
b) Used handrails to enter and exit the apparatus	1	0	1	0
c) Wore seat belt	Р	F	Р	F
d) Ensured no firefighters were in a standing position	Р	F	Р	F
anywhere on the apparatus				
e) Checked mirror positions before moving	2	0	2	0
The candidate:				
a) Turned vehicle 180 degrees within the confined	5	0	5	0
space				
b) Did not strike an obstruction	Р	F	Р	F
c) Correctly used mirrors	2	0	2	0
d) Correctly judged vehicle clearance	2	0	2	0
e) Completed skill without dry steering				
(deduct 1 point per occurrence)				
Entered and exited the confined space without striking obstacles	Р	F	Р	F
g) Performed entire operation safely	Р	F	Р	F
Total Points*				

## \*A minimum of 11 points and all P/F items passed to achieve a passing score for this skill.


Reprinted with permission from NFPA 1002, Fire Apparatus Driver/Operator Professional Qualifications, Copyright ©2008, National Fire Protection Association, Quincy, MA 02169. This reprinted material is not the complete and official position of the National Fire Protection Association on the referenced subject which is represented only by the standard in its entirety.

**Examiner/Candidate Comments:** 

Performance Standards

		Overall Skill Sheet Score
Certifying Examiner	Date	
, 3		Pass □ Fail □
		Overall Skill Sheet Re-Test Score
Re-Test Certifying Examiner	Date	
	2 3.13	Pass □ Fail □

Performance Standards

### **Skill Number 7**

**Operating/Driving-**Driving Vehicle through Area With Restricted Horizontal and Vertical Clearances

### PERFORMANCE STANDARD

**Sections 700-4.3.5** 

NFPA 1002, 4.3.5

**Driver/Operator** 

#### **OBJECTIVE**

Maneuver a fire department vehicle in areas with restricted horizontal and vertical clearances, given a fire department vehicle and a course that requires the operator to move through areas of restricted horizontal and vertical clearances, so that the operator accurately judges the ability of the vehicle to pass through the openings and so that no obstructions are struck.

## **INSTRUCTIONS - procedures for achieving the objective**

Given a pumping apparatus and a specified course, the Driver/Operator-Pumper candidate shall maneuver a pumping apparatus so that the Driver/Operator-Pumper candidate accurately judges the ability of the vehicle to pass through the openings and so that no obstructions are struck.

## **EXAMINER NOTE**

Skills 5 through 8 may be conducted individually or in one continuous exercise. Each Skill is to be graded independently, regardless of which way it is performed.

This exercise measures a driver's ability to steer the apparatus in a straight line, to judge distances from wheel to object, and to stop at a finish line. The pumping apparatus should enter the course at a minimum speed of 20 mph and must maintain that speed until the front bumper exits the 8 ft. 2 in. portion of the diminishing clearance lane. This exercise is to be performed both forward and in reverse with a spotter. There is no minimum speed for performing the backing portion of this exercise. The course for this exercise is created by arranging two rows of markers to form a lane 75 ft. (22.9 m.) long. The lane varies in width from 9 ft. 6 in. (2.9 m.) to a diminishing clearance of 8 ft. 2 in. (2.5 m.). The driver should maneuver the apparatus through this lane without touching the markers. The vehicle should be stopped at a finish line 50 ft. (15.24 m.) beyond the last marker. No portion of the vehicle should protrude beyond this line.

Vertical clearance judgment should be evaluated using a prop with a crossbar that is adjustable, based on the vehicle height. During the evaluation, the driver should drive forward and back through the prop with the crossbar at several differing heights, including one that is lower than the top of the vehicle. The prop should not be struck. The intent of the vertical clearance judgment is for proper identification of the furthermost point in the form of the apparatus. In situations where the apparatus is

Performance Standards

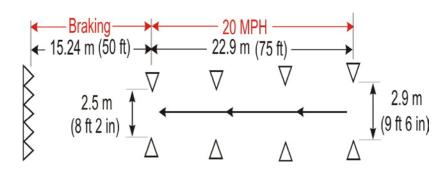
gaining entry to roadways or limited-height areas, the driver/operator must allow appropriate space ahead of the apparatus in order to avoid striking objects or to avoid extending apparatus into traffic lanes. Note: For large vehicles, such as ARFF apparatus, this course might need to be modified.

## **PREPARATION & EQUIPMENT**

Fire department pumping apparatus Spotter Cones Roadway with obstructions

Performance Standards

Candidate:	Notes:
Training Provider:	
Test Site:	
Examiner:	



	_			
	<u>TE</u>	<u>ST</u>	RET	EST
Skill Number 7	PASS	FAIL	PASS	FAIL
Maneuver a pumping apparatus in areas with				
restricted horizontal and vertical clearances, given a				
pumping apparatus and a course that requires the				
operator to move through areas of restricted				
horizontal and vertical clearances, so that the				
operator accurately judges the ability of the vehicle to				
pass through the openings and so that no				
obstructions are struck. (700-4.3.5)				
The candidate performed the following safety procedures:	Points	Points	Points	Points
a) Made a 360-degree visual inspection around the				
apparatus	3	0	3	0
b) Used handrails to enter and exit the apparatus	1	0	1	0
c) Wore seat belt	P	F	P	F
d) Ensured no firefighters were in a standing position			_	_
anywhere on the apparatus	P	F	P	F
e) Checked mirror positions before moving	2	0	2	0
The candidate:				
a) Drove vehicle through required course while	5	0	5	0
maintaining minimum speed (20 mph)		J	3	J

Performance Standards

b) Did not strike an obstruction	Р	F	Р	F
c) Correctly used mirrors	2	0	2	0
d) Correctly judged vehicle clearance	2	0	2	0
e) Performed entire operation safely	Р	F	Р	F
Total Points*				

*A minimum of	11 points and al	I P/F items	passed to	o achieve a	passing	score for
this skill.						,

Examiner/Candidate Comments:					
Certifying Examiner	Date	Overall Skill Sheet Score			
, 0		Pass  Fail  Fail			
Re-Test Certifying Examiner	Date	Overall Skill Sheet Re-Test Score			
. •		Pass □ Fail □			

Performance Standards

### **Skill Number 8**

**Operating/Driving-**Driving Defensively Under Emergency Conditions

### PERFORMANCE STANDARD

Section 700-4.3.6

NFPA 1002, 4.3.6

**Driver/Operator** 

### **OBJECTIVE**

Operate a vehicle using defensive driving techniques under emergency conditions, given a fire department vehicle and emergency conditions, so that control of the vehicle is maintained.

## **INSTRUCTIONS - procedures for achieving the objective**

The Driver/Operator-Pumper candidate shall operate a fire department pumper using defensive driving techniques under emergency conditions.

**EXAMINER NOTE:** The Driver/Operator-Pumper candidate will not be allowed to review the performance steps at the time of testing.

Emergency driving simulation should be restricted to a driving track or similar controlled area. Emergency driver training should not be conducted on public ways. For more information, see 49 CFR 383.

The driving course must allow the Driver/Operator-Pumper candidate to navigate one through-intersection and two intersections where a stop is made.

### PREPARATION & EQUIPMENT

Fire department vehicle Emergency conditions

Performance Standards

Candidate:	Notes:		
Training Provider:			
Test Site:	,		
		TEST	RETEST

	<u>TE</u>	ST	RET	<u>EST</u>
Skill Number 8	PASS	FAIL	PASS	FAIL
Operate a vehicle using defensive driving techniques				
under emergency conditions, given a fire department				
vehicle and emergency conditions, so that control of				
the vehicle is maintained.				
(700-4.3.6)				
The candidate performed the following safety	s	U	s	U
procedures:				
a) Made a 360-degree visual inspection around the				
apparatus				
b) Used handrails to enter and exit the apparatus				
c) Utilized seat belt				
d) Ensured no firefighters were in a standing position				
anywhere on the apparatus and were using				
passenger restraint devices				
e) Checked mirror positions before moving				
The candidate	S	U	S	U
a) Maintained safe following distances				
b) Maintained control of the vehicle while				
accelerating				
c) Maintained control of the vehicle while				
decelerating				
d) Maintained control of the vehicle while turning				
e) Safely operated under adverse environmental or				
driving surface conditions				
f) Correctly used automotive gauges				
g) Correctly used automotive controls				
h) Followed all local and state laws				
i) Used hand-over-hand or shuffle steering for all				
elements				
j) Displayed use of appropriate speed for all driving				
elements				

Performance Standards

Examiner/Candidate Comment	ts:	
All steps of the skill objective	are mandatory a	and must be scored as
"Satisfactory" to pass the skill	l.	
		Overall Skill Sheet Score
Certifying Examiner	Date	
		Pass  Fail
D. Tot Contitue Francisco	D-4-	Overall Skill Sheet Re-Test Score
Re-Test Certifying Examiner	Date	Boss D Foil D
		Pass □ Fail □

Performance Standards

### **Skill Number 9**

**Operating/Driving-**Operating Apparatus Fixed Systems and Equipment

### PERFORMANCE STANDARD

Section 700-4.3.7

NFPA 1002, 4.3.7

**Driver/Operator** 

#### **OBJECTIVE**

Operate all fixed systems and equipment on the vehicle not specifically addressed elsewhere in this standard, given systems and equipment, manufacturer's specifications and instructions, and departmental policies and procedures for the systems and equipment, so that each system or piece of equipment is operated in accordance with the applicable instructions and policies.

## **INSTRUCTIONS - procedures for achieving the objective**

Given a fire department pumper, the Driver/Operator-Pumper candidate shall demonstrate the ability to operate all major equipment on the apparatus by deploying, energizing and monitoring the equipment. The Driver/Operator-Pumper candidate must also demonstrate the ability to recognize and correct system problems.

### **EXAMINER NOTE**

The driver/operator – pumper candidate will not be allowed to review the performance steps at the time of testing.

This skill will require many sheets for items such as electric generation equipment, floodlighting systems, air compressors, air cascade systems, hydraulic rescue tool systems, power reels for air or hydraulic hose, cranes and stabilizers, and A-frames or other lifting equipment.

Not all apparatus are equipped the same, therefore the examiner shall use the applicable score sheets to ensure that all fixed systems and equipment provided on the apparatus are tested.

## **PREPARATION & EQUIPMENT**

Fire department vehicle Systems Equipment

Performance Standards

Candidate:	Notes:				
Training Provider:					
Test Site:					
Clail Normalian 0.4		TE	OT.	DET	ГОТ
Skill Number 9-1 Electrical Generation and Distribution Equ	inmont	PASS	FAIL	RET PASS	FAIL
Operate all fixed systems and equipment	•	FASS	FAIL	PASS	FAIL
vehicle not specifically addressed elsewh					
standard, given systems and equipment,	ere iii uiis				
manufacturer's specifications and instruc-	tions and				
departmental policies and procedures for					
and equipment, so that each system or p	•				
equipment is operated in accordance with					
applicable instructions and policies.					
	(700-4.3.7)				
The candidate:	,	S	U	S	U
a) Inspected equipment for safe operation	n prior to				
use (Ex. – looked for defects, checked	d oil, looked				
for leaks, checked wiring, looked for a	ny missing				
parts)					
b) Correctly deployed, energized and mo					
system or equipment per manufacture					
specifications and instructions as well					
departmental policies and procedures					
c) Recognized system problem and iden	itify items to				
observe:					
i) While equipment is being deplo	byed				
ii) While equipment is operating	t and				
iii) While shutting down equipmen returning to service	t and				
d) Corrected system problem and able to	o stato				
actions required to remedy any system					
i) Item can be addressed immedi					
ii) Item must be taken out of servi					
maintenance	00 101				
e) Correctly demonstrated shutdown pro	cedures for				

Reprinted with permission from NFPA 1002, Fire Apparatus Driver/Operator Professional Qualifications, Copyright ©2008, National Fire Protection Association, Quincy, MA 02169. This reprinted material is not the complete and official position of the National Fire Protection Association on the referenced subject which is represented only by the standard in its entirety.

all equipment per manufacturer's specifications and instructions as well as departmental policies

and procedures

Performance Standards

Examiner/Candidate Comments	:	
All steps of the skill objective ar "Satisfactory" to pass the skill.	re mandatory a	and must be scored as
Certifying Examiner	Date	Overall Skill Sheet Score
Continying Examiner	Date	Pass □ Fail □ Overall Skill Sheet Re-Test Score
Re-Test Certifying Examiner	Date	Pass □ Fail □

Performance Standards

Ca	ndidate:	Notes:				
Tra	aining Provider:					
Te	st Site:					
Sk	ill Number 9-2		TE	ST	RET	EST
Fix	ed Lighting Systems		PASS	FAIL	PASS	FAIL
vel sta ma de an eq	perate all fixed systems and equipment inicle not specifically addressed elsewhandard, given systems and equipment, anufacturer's specifications and instruct partmental policies and procedures for d equipment, so that each system or puipment is operated in accordance with policiable instructions and policies.	etions, and the systems iece of				
Th	e candidate:	,	S	U	S	U
ŕ	Inspected equipment for safe operation use (Ex. – looked for defects, checked for leaks, checked wiring, looked for a parts)	d oil, looked any missing				
b)	Correctly deployed, energized and most system or equipment per manufacture specifications and instructions as well departmental policies and procedures	er Las				
ŕ	Recognized system problem and ider observe:  i) While equipment is being deploii) While equipment is operating iii) While shutting down equipment returning to service	oyed at and				
d)	Corrected system problem and able to actions required to remedy any system i) Item can be addressed immed ii) Item must be taken out of serving maintenance	m problem iately				

Reprinted with permission from NFPA 1002, Fire Apparatus Driver/Operator Professional Qualifications, Copyright ©2008, National Fire Protection Association, Quincy, MA 02169. This reprinted material is not the complete and official position of the National Fire Protection Association on the referenced subject which is represented only by the standard in its entirety.

e) Correctly demonstrated shutdown procedures for all equipment per manufacture specifications and instructions as well as departmental policies and

procedures

Performance Standards

Examiner/Candidate Comment	S:	
All steps of the skill objective a "Satisfactory" to pass the skill	_	and must be scored as
		Overall Skill Sheet Score
Certifying Examiner	Date	
		Pass
Re-Test Certifying Examiner	Date	Overall Skill Sheet Re-Test Score
		Pass □ Fail □

Performance Standards

Candidate:	Notes:				
Training Provider:					
Test Site:					
Skill Number 9-3		TE	ST	RET	EST
Portable Lighting System, Equipment and	d Accessories	PASS	FAIL	PASS	FAIL
Operate all fixed systems and equipmen					
vehicle not specifically addressed elsew					
standard, given systems and equipment					
manufacturer's specifications and instruc					
departmental policies and procedures fo	r the systems				
and equipment, so that each system or p	piece of				
equipment is operated in accordance wit	h the				
applicable instructions and policies.					
	(700-4.3.7)				
The candidate:		S	U	S	J
a) Inspected equipment for safe operati					
use (Ex. – looked for defects, checke					
for leaks, checked wiring, looked for	any missing				
parts)					
b) Correctly deployed, energized and m					
system or equipment per manufactur					
specifications and instructions as well					
departmental policies and procedure					
c) Recognized system problem and ide	ntify items to				
observe:					
i) While equipment is being depl	oyed				
ii) While equipment is operating					
iii) While shutting down equipmer	nt and				
returning to service					
d) Corrected system problem and able to					
actions required to remedy any syste	•				
<ul> <li>i) Item can be addressed immed</li> </ul>	liately				

Reprinted with permission from NFPA 1002, Fire Apparatus Driver/Operator Professional Qualifications, Copyright ©2008, National Fire Protection Association, Quincy, MA 02169. This reprinted material is not the complete and official position of the National Fire Protection Association on the referenced subject which is represented only by the standard in its entirety.

ii) Item must be taken out of service for

e) Correctly demonstrated shutdown procedures for all equipment per manufacturer's specifications and instructions as well as departmental policies

and procedures

maintenance

Performance Standards

Examiner/Candidate Comments	<b>5</b> :	
All steps of the skill objective a "Satisfactory" to pass the skill.		and must be scored as
		Overall Skill Sheet Score
Certifying Examiner	Date	_
		Pass □ Fail □
		Overall Skill Sheet Re-Test Score
Re-Test Certifying Examiner	Date	
		Pass □ Fail □

Performance Standards

Candidate:	Notes:				
Training Provider:					
Test Site:					
Skill Number 9-4			<u>ST</u>		<u>EST</u>
Air Compressor		PASS	FAIL	PASS	FAIL
Operate all fixed systems and equipmen					
vehicle not specifically addressed elsewh					
standard, given systems and equipment,					
manufacturer's specifications and instruc					
departmental policies and procedures for	•				
and equipment, so that each system or p					
equipment is operated in accordance wit	n ine				
applicable instructions and policies.	(700-4.3.7)				
The candidate:	(100-4.3.1)	S	U	S	U
a) Inspected equipment for safe operation	on prior to	<u> </u>	U	3	U
use (Ex. – looked for defects, checke					
for leaks, checked wiring, looked for a					
parts)	arry rinssirig				
b) Correctly deployed, energized and ma	onitored the				
system or equipment per manufacture					
specifications and instructions as wel					
departmental policies and procedures					
c) Recognized system problem and ider					
observe:	,				
i) While equipment is being depl	oyed				
ii) While equipment is operating					
iii) While shutting down equipmer	nt and				
returning to service					
d) Corrected system problem and able t					
actions required to remedy any syste	•				
<ul> <li>i) Item can be addressed immed</li> </ul>					
<li>ii) Item must be taken out of serv</li>	ice for				
maintenance					
e) Correctly demonstrated shutdown pro	ocedures for				

Reprinted with permission from NFPA 1002, Fire Apparatus Driver/Operator Professional Qualifications, Copyright ©2008, National Fire Protection Association, Quincy, MA 02169. This reprinted material is not the complete and official position of the National Fire Protection Association on the referenced subject which is represented only by the standard in its entirety.

all equipment per manufacturer's specifications and instructions as well as departmental policies

and procedures

Performance Standards

Examiner/Candidate Comments	:	
All steps of the skill objective ar "Satisfactory" to pass the skill.	re mandatory a	and must be scored as
Certifying Examiner	Date	Overall Skill Sheet Score
Continying Examiner	Date	Pass □ Fail □ Overall Skill Sheet Re-Test Score
Re-Test Certifying Examiner	Date	Pass □ Fail □

Performance Standards

Ca	andidate: Notes:					
Tra	aining Provider:					
Te	st Site:					
CL	III Nivershau O. F					
	ill Number 9-5			<u>ST</u>		<u>EST</u>
	Cascade System		PASS	FAIL	PASS	FAIL
	perate all fixed systems and equipment on the					
	hicle not specifically addressed elsewhere in this					
	andard, given systems and equipment,					
	anufacturer's specifications and instructions, and					
	partmental policies and procedures for the system	S				
	d equipment, so that each system or piece of					
	uipment is operated in accordance with the					
ар	plicable instructions and policies.					
	(700-4.3.7	7)				
	e candidate:		S	U	S	U
a)	Inspected equipment for safe operation prior to					
	use (Ex. – looked for defects, checked oil, looked					
	for leaks, checked wiring, looked for any missing					
	parts)					
b)	Correctly deployed, energized and monitored the					
	system or equipment per manufacturer's					
	specifications and instructions as well as					
	departmental policies and procedures					
c)	Recognized system problem and identify items to	)				
	observe:					
	<ul> <li>i) While equipment is being deployed</li> </ul>					
	ii) While equipment is operating					
	iii) While shutting down equipment and					
	returning to service					
d)	Corrected system problem and able to state					

Reprinted with permission from NFPA 1002, Fire Apparatus Driver/Operator Professional Qualifications, Copyright ©2008, National Fire Protection Association, Quincy, MA 02169. This reprinted material is not the complete and official position of the National Fire Protection Association on the referenced subject which is represented only by the standard in its entirety.

actions required to remedy any system problemi) Item can be addressed immediatelyii) Item must be taken out of service for

e) Correctly demonstrated shutdown procedures for all equipment per manufacturer's specifications and instructions as well as departmental policies

and procedures

maintenance

Performance Standards

<b>Examiner/Candidate Comments</b>	;;	
All steps of the skill objective ar "Satisfactory" to pass the skill.	•	and must be scored as
Cortifuing Everyings	Doto	Overall Skill Sheet Score
Certifying Examiner	Date	Pass □ Fail □ Overall Skill Sheet Re-Test Score
Re-Test Certifying Examiner	Date	Pass □ Fail □

Performance Standards

Ca	andidate: Notes:				
Tra	aining Provider:				
Te	est Site:				
Sk	xill Number 9-6	TE	ST	RET	EST
Нγ	draulic Rescue System				
Or	perate all fixed systems and equipment on the				
	hicle not specifically addressed elsewhere in this				
	andard, given systems and equipment,				
	anufacturer's specifications and instructions, and				
	partmental policies and procedures for the systems				
	d equipment, so that each system or piece of				
	uipment is operated in accordance with the				
	plicable instructions and policies.				
•	(700-4.3.7)				
Th	ne candidate:	S	U	S	U
a)	Inspected equipment for safe operation prior to				
,	use (Ex. – looked for defects, checked oil, looked				
	for leaks, checked wiring, looked for any missing				
	parts)				
b)	Correctly deployed, energized and monitored the				
,	system or equipment per manufacturer's				
	specifications and instructions as well as				
	departmental policies and procedures				
c)	Recognized system problem and identify items to				
,	observe:				
	i) While equipment is being deployed				
	ii) While equipment is operating				
	iii) While shutting down equipment and				
	returning to service				
d)	Corrected system problem and able to state				
-	actions required to remedy any system problem				
	i) Item can be addressed immediately				
	ii) Item must be taken out of service for				
	maintenance				
e)	Correctly demonstrated shutdown procedures for				
•	all equipment per manufacturer's specifications				
	and instructions as well as departmental policies				1

Reprinted with permission from NFPA 1002, Fire Apparatus Driver/Operator Professional Qualifications, Copyright ©2008, National Fire Protection Association, Quincy, MA 02169. This reprinted material is not the complete and official position of the National Fire Protection Association on the referenced subject which is represented only by the standard in its entirety.

and procedures

Performance Standards

Examiner/Candidate Comments	:	
All steps of the skill objective ar "Satisfactory" to pass the skill.	e mandatory	and must be scored as
	Date	Overall Skill Sheet Score
Columnia Examinat	Dato	Pass □ Fail □ Overall Skill Sheet Re-Test Score
Re-Test Certifying Examiner	Date	Pass   Fail

Performance Standards

Candidate:	Notes:				
Training Provider:					
Test Site:					
Skill Number 9-7		<u>TE</u>	<u>ST</u>	RET	<u>EST</u>
Air Hose - Cord reel (electric or manual) o	r hand rolled	PASS	FAIL	PASS	FAIL
Operate all fixed systems and equipment					
vehicle not specifically addressed elsewh	ere in this				
standard, given systems and equipment,					
manufacturer's specifications and instruct	ions, and				
departmental policies and procedures for	the systems				
and equipment, so that each system or pi	ece of				
equipment is operated in accordance with	the				
applicable instructions and policies.					
	(700-4.3.7)				
The candidate:		S	U	S	U
a) Inspected equipment for safe operation	n prior to				
use (Ex looked for defects, checked	l oil, looked				
for leaks, checked wiring, looked for a	ny missing				
parts)					
b) Correctly deployed, energized and mo	nitored the				
system or equipment per manufacture					
specifications and instructions as well	as				
departmental policies and procedures					
c) Recognized system problem and iden	tify items to				
observe:					
<ul> <li>i) While equipment is being deplo</li> </ul>	yed				
ii) While equipment is operating					

Reprinted with permission from NFPA 1002, Fire Apparatus Driver/Operator Professional Qualifications, Copyright ©2008, National Fire Protection Association, Quincy, MA 02169. This reprinted material is not the complete and official position of the National Fire Protection Association on the referenced subject which is represented only by the standard in its entirety.

iii) While shutting down equipment and

actions required to remedy any system problemi) Item can be addressed immediatelyii) Item must be taken out of service for

e) Correctly demonstrated shutdown procedures for all equipment per manufacturer's specifications and instructions as well as departmental policies

d) Corrected system problem and able to state

returning to service

maintenance

and procedures

Performance Standards

Examiner/Candidate Comments	<b>&gt;</b> :	
All steps of the skill objective a		and must be scored as
"Satisfactory" to pass the skill.		
		Overall Skill Sheet Score
Certifying Examiner	Date	Page D Fail D
		Pass ☐ Fail ☐ Overall Skill Sheet Re-Test Score
Re-Test Certifying Examiner	Date	
, ,		Pass □ Fail □

Performance Standards

Test Site:		 
Training Provider:		
Candidate:	Notes:	 

Skill Number 9-8	TE	ST	RET	EST
Hydraulic Hose – Cord reel (electric or manual) or hand rolled	PASS	FAIL	PASS	FAIL
Operate all fixed systems and equipment on the vehicle not specifically addressed elsewhere in this standard, given systems and equipment, manufacturer's specifications and instructions, and departmental policies and procedures for the systems and equipment, so that each system or piece of				
equipment is operated in accordance with the applicable instructions and policies. (700-4.3.7)				
The candidate:	S	U	S	U
<ul> <li>a) Inspected equipment for safe operation prior to use (Ex. – looked for defects, checked oil, looked for leaks, checked wiring, looked for any missing parts)</li> </ul>				
b) Correctly deployed, energized and monitored the system or equipment per manufacturer's specifications and instructions as well as departmental policies and procedures				
c) Recognized system problem and identify items to observe:  i) While equipment is being deployed ii) While equipment is operating iii) While shutting down equipment and returning to service				
d) Corrected system problem and able to state actions required to remedy any system problem i) Item can be addressed immediately ii) Item must be taken out of service for maintenance				
e) Correctly demonstrated shutdown procedures for all equipment per manufacturer's specifications and instructions as well as departmental policies and procedures				

Performance Standards

Examiner/Candidate Comments	:	
All steps of the skill objective ar "Satisfactory" to pass the skill.	re mandatory a	and must be scored as
Certifying Examiner	Date	Overall Skill Sheet Score
Continying Examiner	Date	Pass □ Fail □ Overall Skill Sheet Re-Test Score
Re-Test Certifying Examiner	Date	Pass □ Fail □

Performance Standards

Candidate:	Notes:		
Training Provider:			
Test Site:			
Skill Number 9-9		<u>TEST</u>	RETES1

Skill Number 9-9	TE	ST	RET	EST
Lifting Equipment – Cranes, Stabilizers, A-Frames, etc.	PASS	FAIL	PASS	FAIL
Operate all fixed systems and equipment on the				
vehicle not specifically addressed elsewhere in this				
standard, given systems and equipment,				
manufacturer's specifications and instructions, and				
departmental policies and procedures for the systems				
and equipment, so that each system or piece of				
equipment is operated in accordance with the				
applicable instructions and policies. (700-4.3.7)				
The candidate:	S	U	S	U
a) Inspected equipment for safe operation prior to				
use (Ex. – looked for defects, checked oil, looked				
for leaks, checked wiring, looked for any missing				
parts)				
b) Correctly deployed, energized and monitored the				
system or equipment per manufacturer's				
specifications and instructions as well as				
departmental policies and procedures				
c) Recognized system problem and identify items to observe:				
i) While equipment is being deployed				
ii) While equipment is operating				
iii) While shutting down equipment and				
returning to service				
d) Corrected system problem and able to state				
actions required to remedy any system problem				
i) Item can be addressed immediately				
ii) Item must be taken out of service for				
maintenance				
e) Correctly demonstrated shutdown procedures in a				
safe manner for all equipment per manufacturer's				
specifications and instructions as well as				
departmental policies and procedures				

Performance Standards

Examiner/Candidate Comments	:	
All steps of the skill objective ar "Satisfactory" to pass the skill.	re mandatory a	and must be scored as
Certifying Examiner	Date	Overall Skill Sheet Score
Continying Examiner	Date	Pass □ Fail □ Overall Skill Sheet Re-Test Score
Re-Test Certifying Examiner	Date	Pass □ Fail □

Performance Standards

### **Skill Number 10**

**Operations-**Producing Effective Streams at Draft

### PERFORMANCE STANDARD

Section 700-5.2.1

NFPA 1002- 5.2.1 Driver/Operator

### **OBJECTIVE**

Produce effective hand or master streams, given the sources specified in the following list, so that the pump is engaged, all pressure control and vehicle safety devices are set, the rated flow of the nozzle is achieved and maintained, and the apparatus is continuously monitored for potential problems:

- (1) Internal tank
- (2) Pressurized source
  - a) Connection to a hydrant
  - b) Supply line from another pumping source
- (3) Static source
- (4) Transfer from internal tank to external source

### **INSTRUCTIONS - procedures for achieving the objective**

Given a scenario, a fire department pumper with the necessary equipment for the given scenario, the Driver/Operator-Pumper candidate shall properly position, connect, and perform a pumping operation from a pressurized water source or a draft from a static water source.

### **EXAMINER NOTE:**

The Driver/Operator – Pumper candidate will not be allowed to review the performance steps at the time of testing. The Examiner shall provide a scenario that requires the examinee to choose either master or hand stream and either pump from draft using a static water source or pump from a pressurized water source.

### **PREPARATION & EQUIPMENT**

Fire department pumper Internal tank Static water source Pressurized water source

Performance Standards

Ca	ndidate: Notes:				
De	pt:				
Sc	hool:				
Te	st Site:				
		TE	ST	RET	EST
Sk	ill Number 10	PASS	FAIL	PASS	FAIL
sol pu sat acl	oduce effective hand or master streams given the surces specified in the following list, so that the mp is engaged, all pressure control and vehicle fety devices are set, the rated flow of the nozzle is nieved and maintained, and the apparatus is ntinuously monitored for potential problems  (1) Internal tank  (2) Pressurized source  a) Connection to a hydrant b) Supply line from another pumping source  (3) Static source  (4) Transfer from internal tank to external source  (700-5.2.1)				
Th	e candidate:	S	U	S	U
	Position a fire department pumper to operate at a fire hydrant or at a static water source				
b)	The pump is engaged and all pressure control and vehicle safety devices are set				
•	Directs the assembly of hose lines, nozzles, valves, and appliances.				
d)	The rated flow of the nozzle is achieved and maintained				
e)	The apparatus is continuously monitored for potential problems				
f)	Power transfer from vehicle engine to pump or draft as required by scenario				
g)	Operate pumper pressure control systems				
h)					
i)	Operate auxiliary cooling systems as required by				]

Reprinted with permission from NFPA 1002, Fire Apparatus Driver/Operator Professional Qualifications, Copyright ©2008, National Fire Protection Association, Quincy, MA 02169. This reprinted material is not the complete and official position of the National Fire Protection Association on the referenced subject which is represented only by the standard in its entirety.

scenario

### **TEXAS COMMISSION ON FIRE PROTECTION** Pump Operator Performance Standards

j)	Make the transition between inte	ernal and extern	al
3,	water sources as required by sc	enario	
k)			
	•		
Fx	aminer/Candidate Comments:		
_^	annier dandidate donnierts.		
ΑII	steps of the skill objective are	e mandatory an	d must be scored as
	atisfactory" to pass the skill.	, illumater y	M 111401 R3 333.34 43
~			Overall Skill Sheet Score
Ce	rtifying Examiner	Date	
	, 3		Pass □ Fail □
			Overall Skill Sheet Re-Test Score
Re	-Test Certifying Examiner	Date	
			Pass □ Fail □

Performance Standards

### **Skill Number 11**

**Operations-**Relay Pumping From a Pressurized Source

### PERFORMANCE STANDARD

**Section 700-5.2** 

NFPA 1002- 5.2.2

**Driver/Operator** 

### **OBJECTIVE**

Pump a supply line of 65 mm ( $2\frac{1}{2}$  in.) or larger, given a relay pumping evolution the length and size of the line and the desired flow and intake pressure, so that the correct pressure and flow are provided to the next pumper in the relay.

### INSTRUCTIONS - procedures for achieving the objective

Given a fire department pumper as the source pumper, the Driver/Operator-Pumper candidate shall properly position and set up the apparatus to pump in relay to a designated relay apparatus.

#### **EXAMINER NOTE:**

The Driver/Operator – Pumper candidate will not be allowed to review the performance steps at the time of testing.

The receiving pumper needs 350 GPM.

The pumpers must be a minimum of 300 feet apart.

#### **PREPARATION & EQUIPMENT**

Two fire department pumpers Relay pumping evolution Minimum of 300 ft. of hose, 2 1/2 inches or larger Hydrant wrench Hydrant

### **TEXAS COMMISSION ON FIRE PROTECTION** Pump Operator Performance Standards

Ca	ndidate: N	lotes:				
Tra	aining Provider:					
Те	st Site:					
				<u>ST</u>		EST
	ill Number 11		PASS	FAIL	PASS	FAIL
a r	mp a supply line of $2\frac{1}{2}$ in. (65 mm.) or land elay pumping evolution the length and sign and the desired flow and intake pressu	ize of the				
	e correct pressure and flow are provided					
	mper in the relay.	to the next				
ρu	imper in the relay.	(700-5.2.2)				
Th	e candidate:	(100 0.2.2)	S	U	S	U
	Positioned the pumper to operate at a fi	ire hvdrant				
	Performed a power transfer from vehicle					
,	pump	J				
c)	Operated pumper pressure control systematical	ems				
d)	Operated the volume/pressure transfer (multistage pumps only)	valve				
e)	Operated auxiliary cooling systems					
f)	Made the transition between internal an water sources	d external				
g)	Assembled hose lines, nozzles, valves appliances	and				
h)	Provided the correct pressure and flow pumper in the relay	to the next				
i)	Maintained safe residual pressure					
	Performed entire operation safely					
Ex	aminer/Candidate Comments:					

Performance Standards

All steps of the skill objective a "Satisfactory" to pass the skill.	•	and must be scored as
Certifying Examiner	Date	Overall Skill Sheet Score
Re-Test Certifying Examiner	Date	Pass □ Fail □  Overall Skill Sheet Re-Test Score
		Pass □ Fail □

Performance Standards

### **Skill Number 12**

Operations-Producing a Foam Fire Stream Using an In-line or Bypass-type Eductor

### PERFORMANCE STANDARD

Section 700-5.2.3

NFPA 1002-5.2.3 Driver/Operator

### **OBJECTIVE**

Produce a foam fire stream, given foam-producing equipment, so that properly proportioned foam is provided.

### **INSTRUCTIONS - procedures for achieving the objective**

Given a fire department pumper and foam-producing equipment, the Driver/Operator-Pumper candidate shall produce a foam fire stream so that properly proportioned foam is provided.

### **EXAMINER NOTE**

The Driver/Operator – Pumper candidate will not be allowed to review the performance steps at the time of testing.

### **PREPARATION & EQUIPMENT**

Fire department pumper Foam-producing equipment (in-line or bypass-type eductor) Foam or practice foam Water source

Performance Standards

Candidate: Notes:						
Tra	aining Provider:					
Те	st Site:					
				ST	DET	EST
Skill Number 12					RETEST	
Skill Number 12				FAIL	PASS	FAIL
	oduce a foam fire stream, given foam-producir					
	uipment, so that properly proportioned foam is					
pro	ovided.	E 2 2\				
TL	,	5.2.3)	S	U	S	11
	e candidate:	- u	3	U	3	U
a)	Verbalized checking the eductor and nozzle f					
	compatibility and made sure they were rated the same flow	Ю				
b)		on				
D)	listing on the side of the container matched the					
	eductor percentage rating	C				
c)	Set the proportioner to the proper percentage					
0)	rating					
d)	Attached eductor to hose or discharge outlet					
	Selected and attached the attack hoseline					
	Placed eductor suction into the concentrate					
g)		<u> </u>				
Ο,	pressure recommended by the eductor					
	manufacturer					
h)	Set the pressure control device					
i)	Produced properly proportioned foam stream					
j)	Verbalized that foam hose lines and equipme	nt				
• /	would be flushed with clean water					
k)	Performed entire operation safely					
<b>E</b> x	aminer/Candidate Comments:					

### **TEXAS COMMISSION ON FIRE PROTECTION** Pump Operator Performance Standards

All steps of the skill objective a "Satisfactory" to pass the skill		and must be scored as
		Overall Skill Sheet Score
Certifying Examiner	Date	Pass □ Fail □
		Overall Skill Sheet Re-Test Score
Re-Test Certifying Examiner	Date	Pass □ Fail □

Performance Standards

### **Skill Number 13**

**Operations-**Supplying Water to a Fire Sprinkler System

### PERFORMANCE STANDARD

Section 700-5.2.4

NFPA 1002-5.2.4

**Driver/Operator** 

### **OBJECTIVE**

Supply water to fire sprinkler and standpipe systems, given specific system information and a fire department pumper, so that water is supplied to the system at the correct volume and pressure.

### INSTRUCTIONS - procedures for achieving the objective

The Driver/Operator-Pumper candidate shall position a fire department pumper, connect to a hydrant and provide water supply to a fire department connection to support a fire sprinkler system.

### **EXAMINER NOTE**

The Driver/Operator – Pumper candidate will not be allowed to review the performance steps at the time of testing.

### PREPARATION & EQUIPMENT

Fire department pumper
Specific fire sprinkler system information
Hydrant
Minimum two 100 ft. 2 1/2 in hoses
Hydrant wrench
Supply line

Performance Standards

Candidate: Notes:					
ept:					
chool:					
W.N 1 40			RETEST		
		PASS	FAIL	PASS	FAIL
	ıs,				
·					
	7				
•	2 41				
1	¬)	S	U	S	U
	)			+ -	
	to				
pump					
Ensured multistage pump is in the volume					
position, if applicable					
d) Removed caps and inspected FDC for: debris,					
Connected a minimum of two 2 1/2 in. supply lir to the FDC	nes				
Established water supply from fire hydrant					
	C				
Operated pumper pressure control systems					
Operated auxiliary cooling systems					
•					
Performed entire operation safely					
kaminer/Candidate Comments:					
	chool:	cill Number 13 Lipply water to fire sprinkler and standpipe systems, wen specific system information and a fire expartment pumper, so that water is supplied to the stem at the correct volume and pressure.  (700-5.2.4)  The candidate:  Positioned the pumping apparatus to supply the FDC from a fire hydrant  Performed a power transfer from vehicle engine to pump  Ensured multistage pump is in the volume position, if applicable  Removed caps and inspected FDC for: debris, damaged threads, and gasket  Connected a minimum of two 2 1/2 in. supply lines to the FDC  Established water supply from fire hydrant  Supplied water to fire sprinkler system  Established discharge pressure of 150 psi at FDC  Operated pumper pressure control systems  Operated auxiliary cooling systems  Maintained safe residual pressure  Performed entire operation safely	chool:	chool:	chool:

### **TEXAS COMMISSION ON FIRE PROTECTION** Pump Operator Performance Standards

All steps of the skill objecti "Satisfactory" to pass the		ory and must be scored as	
	•		
		Overall Skill Sheet Score	]
Certifying Examiner	Date	Overall Skill Sheet Score  Pass  Fail	

Performance Standards

### **Skill Number 14**

**Operations-**Supplying Water to a Standpipe System

### PERFORMANCE STANDARD

Section 700-5.2.4

NFPA 1002-5.2.4 Driver/Operator

### **OBJECTIVE**

Supply water to fire sprinkler and standpipe systems, given specific system information and a fire department pumper, so that water is supplied to the system at the correct volume and pressure.

### **INSTRUCTIONS - procedures for achieving the objective**

The Driver/Operator-Pumper candidate shall position a fire department pumper, connect to a hydrant and provide water supply to a fire department connection (FDC) to support a standpipe system.

### **EXAMINER NOTE**

The Driver/Operator – Pumper candidate will not be allowed to review the performance steps at the time of testing.

### PREPARATION & EQUIPMENT

Fire department pumper
Specific standpipe system information
Hydrant
Minimum two 100 ft. 2 1/2 in hoses
Hydrant wrench
Supply line

### **TEXAS COMMISSION ON FIRE PROTECTION** Pump Operator Performance Standards

Candidate: Notes:						
Tra	aining Provider:					
Te	st Site:					
<u> </u>	· · · · · · · · · · · · · · · · · · ·		<u>ST</u>		<u>EST</u>	
	ill Number 14		PASS	FAIL	PASS	FAIL
	pply water to fire sprinkler and standpipe s	systems,				
_	en specific system information and a fire	l to the				
	partment pumper, so that water is supplied stem at the correct volume and pressure.	i to the				
Sy:	•	700-5.2.4)				
Th	e candidate:	00-3.2.4)	S	U	S	U
	Positioned the pumping apparatus to sup	nly the		•		
ω,	FDC from a fire hydrant	pry are				
b)	Performed a power transfer from vehicle	engine to				
,	pump					
c)	Ensured multistage pump is in the volume (if applicable)	position				
d)	Removed caps and inspected FDC for:					
	1) Debris					
	2) Damaged threads					
	3) Gasket					
e)	Connected a minimum of two 2 1/2 in. super to the FDC	oply lines				
f)	Established water supply from fire hydran	t				
g)	Supplied water to fire standpipe system					
h)	Established correct pressure at FDC					
i)	Operated pumper pressure control system	ns				
j)	Operated auxiliary cooling systems					
k)	Maintained safe residual pressure					
l)	Performed entire operation safely					
Ex	aminer/Candidate Comments:					

### **TEXAS COMMISSION ON FIRE PROTECTION** Pump Operator Performance Standards

All steps of the skill objective a "Satisfactory" to pass the skill.	_	and must be scored as
		Overall Skill Sheet Score
Certifying Examiner	Date	
		Pass □ Fail □
Re-Test Certifying Examiner	Date	Pass ☐ Fail ☐ Overall Skill Sheet Re-Test Score

# DRIVER/OPERATOR – PUMPER SKILLS EQUIPMENT LIST

- 1. Two fully equipped and working fire department pumpers with at least one having the following features and items
  - (a) working relief valve or pressure governor
  - (b) auxiliary cooling system
  - (c) water tank
  - (d) hose for handlines and master streams
  - (e) soft suction hose
  - (f) hard suction hose with strainer
  - (g) wheel chocks
  - (h) equipment check/inspection form for one pumper
  - (i) handline and master stream nozzles
  - (j) SCBA cylinders
  - (k) flashlight
  - (I) tool kit with various hand tools
- 2. At least 20 traffic cones
- 3. Working fire hydrant
- 4. Drafting tank or static water source
- 5. Foam eductor
- 6. Foam or practice foam
- 7. Sprinkler/standpipe hookup
- 8. Area to perform driving skills

### **Driver-Operator/Pumper Skills**

Discipline	Objective	No.	Skill Name	Functional Name	NFPA 1002 #
DROP	Preventive Maint.	1	Skill Number 1	Routine Tests, Inspections, and Servicing Functions	4.2.1,4.2.2
DROP	General	2	Skill Number 2	Routine Tests, Inspections, and Servicing Functions	5.1.1,4.2.2
DROP	Driving/Operating	3	Skill Number 3	Non-Emergency Driving on Public Roadway	4.3.1
DROP	Driving/Operating	4	Skill Number 4	Backing from a Roadway Into Restricted Spaces	4.3.2
DROP	Driving/Operating	5	Skill Number 5	Maneuvering Around Roadway Obstructions	4.3.3
DROP	Driving/Operating	6	Skill Number 6	Turning Vehicle 180 Degrees Within a Confined Space	4.3.4
DROP	Driving/Operating	7	Skill Number 7	Driving Vehicle Through Area With Restricted Clearances	4.3.5
DROP	Driving/Operating	8	Skill Number 8	Driving Defensively Under Emergency Conditions	4.3.6
DROP	Driving/Operating	9	Skill Number 9	Operating Apparatus Fixed Systems and Equipment	4.3.7
DROP	Operations	10	Skill Number 10	Producing Effective Streams at Draft	5.2.1
DROP	Operations	11	Skill Number 11	Relay Pumping From a Pressurized Source	5.2.2
DROP	Operations	12	Skill Number 12	Producing a Foam Fire Stream	5.2.3
DROP	Operations	13	Skill Number 13	Supplying Water to a Fire Sprinkler System	5.2.4
DROP	Operations	14	Skill Number 14	Supplying Water to a Standpipe System	5.2.4